### The Dick Vet Racehorse Clinic





## Welcome to the Dick Vet Racehorse Clinic

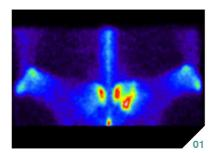
#### **Services**

- Overground respiratory endoscopy
- Cardiac ECG and ultrasonography
- Gastroscopy
- Lameness investigation including advanced MRI, CT and Scintigraphy
- Arthroscopy(key hole surgery) and fracture repair
- Upper airway surgery
- Lower airway investigations
- Airway video review and general advice service (telemedicine)
- NEW Laryngeal reinnervation
- Unrivaled experience in the investigation and treatment of racehorses. Some investigations can be carried on the yard or at the Dick Vet Equine Hospital, University of Edinburgh (appointments available at short notice)
- Evaluation of recurrent tying up/muscle problems

### Special prices for horses in training

For more information contact the Dick Vet Equine Hospital, University of Edinburgh 0131 650 6253, EQH@ed.ac.uk

# The Dick Vet Racehorse Clinic







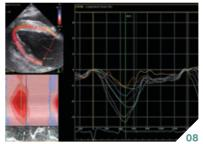










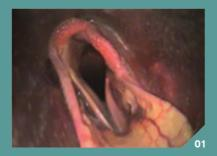




- 01 Nuclear scintigraphy (bone scan)
- 02 Key-hole surgery
- 03 Fracture repair
- **04** MRI
- 05 Gastric ulcer diagnosis
- **06** Whistles and gurgles Airway diagnosis and treatment
- **07** Lower airway investigation
- 08 Heart scan, ECG and atrial fibrillation conversion

# Laryngeal re-innervation

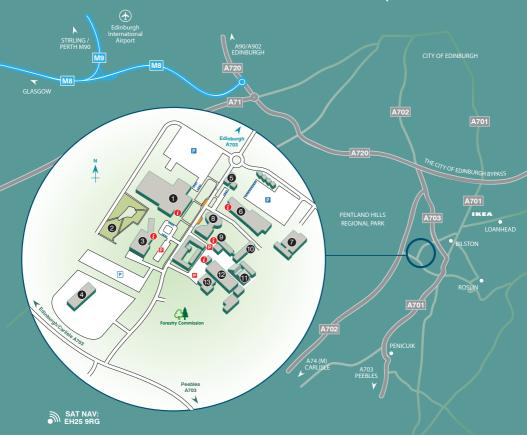
A solution for performance horses with laryngeal paralysis?





- Recent research has shown that the paralysed equine larynx can be treated by implanting a branch of another nerve thereby restoring airway function
- After nerve implantation it takes 6-9 months for function to return, horses can be trained during this time
- The procedure is most suitable for young horses prior to entering full training but can be performed in any animal
- The procedure cannot make the paralysis worse
- Horses that do not respond to treatment can still be treated with a tieback at a later date
- The Dick Vet Equine Hospital is the only clinic in Scotland, and one
  of the few clinics in the world offering this service

telephone 0131 650 6253 fax 0131 650 8824 email EQH@ed.ac.uk www.DickVetEquine.com



- 1. Veterinary Teaching Building
- 2. Community Garden
- 3. The Hospital for Small Animals and Riddell-Swan Veterinary Cancer Centre
- 4. The Burnstead Building
- 5. Campus Service Centre
- The Roslin Institute
- 7. The Greenwood Building
- 8. The Charnock Bradley Building
- 9. Farm Animal Practice

- 10. Global Academy of Agriculture and Food Security
- 11. Equine Diagnostic, Surgical and Critical Care Unit
- 12. Equine Hospital and Practice
- 13. Farm Animal Hospital
- P Overflow parking
- **III** Disabled parking
- 1 Main entrance & reception
  - Bus stop
- P Client parking
- P Parking

**The Power of Three**: The unique offering of Excellence in Clinical, Teaching and Research make up the three pillars of The Royal (Dick) School of Veteri<u>nary Studies.</u>

